







(Competition Guide)





RAD BALLET TESTING

Summer Term 2024

11th & 12nd May 2024 Neo Atrium, Neo Soho Mall

Registration Period



At every Academy's Front Desk, based on the level that students will get tested

		Membership			
Cotorony	Deviatuation Deviad	VIP		PREMIERE	
Category	Registration Period	All Academy except PK	PK Only	All Academy except PK	PK Only
Early Bird	22 April - 5 May 2024	198,000 IDR	168,000 IDR	248,000 IDR	198,000 IDR
Regular	6 – 10 May 2024	248,000 IDR	198,000 IDR	298,000 IDR	248,000 IDR
Event Day	11 & 12 May 2024	298,000 IDR	248,000 IDR	358,000 IDR	298,000 IDR
Event Day	11 & 12 May 2024	270,000 IDK	246,000 IDR	330,000 IDK	270,000 IDK

RAD BALLET TESTING

COMPETITION





About RAD Ballet Testing

- 1. RockStar Academy RAD Ballet Testing is a part of RockStar Academy's commitment to facilitate our Ballet students in preparing themselves to take Official RAD Exams and obtain International Certification in Ballet.
- 2. Students perform RAD syllabus 1 (Summer Term) and RAD syllabus 2 (Winter Term)
- 3. Upon completion of the testing, students will receive a Gold, Silver or Bronze Pin and a Certificate based on the results.
- 4. RockStar Academy RAD Ballet Testing is judged by an internationally certified RAD Ballet Instructor.

Scoring System

Score	Result	Award
75 – 100	Distinction	Gold
55 – 74	Merit	Silver
40 – 54	Pass	Bronze
0 – 39	Standard Not Attained	N/A





Certificate 1 (Summer Term)

Primary	Grade 1	Grade 2	Grade 3	Grade 4	Grade 5
Warm up	Warm up	Plies	Plié	Plié	Plié
Legs & feet	Legs & Arms	Battements tendus	Battement Tendus and Battement Glissé	Battement Tendus and Battement Glissé	Battement Tendus and Battement Glissé
Arms & Head	Port de bras	Preparation for grands battement	Battement Tendu and Battement fondue	Fondu	Rond de jambe and Fondus
Bend & Run	Demi-pliés	Port de bras	Grand Battement	Developpé	Developpé
Bend & Point	Sauté	Fondus	Grand Battement to second and derrière	Grand Battement	Grand Battement
Transfer of weight	Petit Jetes	Sautés and soubresauts	Port de bras	Port de Bras	Port de Bras
Jumps	Spring Points	Echappés and petit jetés	Sautés and Changements	Sauté Echappés and sauté changement	Petit Allegro
			Glissades sissones and assembles	Jete ordinaires and temps levé	Glissade and Sissones

Intermediate Foundation	Intermediate
Pliés	Pliés
Batttement Tendus	Batttement Tendus
Battements glissés	Battements glissés
Ronds de jambe à terre	Ronds de jambe à terre
Battements fondus	Battements fondus
Battements frappés and petits battements	Battements frappés
Adage	Petits battements sur le cou-de-pied
Grands battements and grands battements en cloche	Ronds de jambe en lair
Pointe: Rises	Adage
Pointe: Echappés relevés and courus	Grand Battements
Pointe: Echappés relevés and classical walks	Pointe: Barre – Rises
	Pointe: Relevés passés derrière
	Pointe: Relevés passés devant
	Pointe: Posé-and-coupé-fouetté

RAD BALLET TESTING

COMPETITION GUIDE









Participant's Requirements



Leotard - marine blue, short sleeves or sleeveless Wrap skirt (color match to Pink socks.

Soft shoes (prefer leather). No stockings needed.

Pre-Primary/Primary



Leotard - scooped neck lavender short sleeve or sleeveless, with or without elastic belt. Canvas or leather shoes (split sole is permitted). No skirt needed.

Grade 2



Leotard - scooped neck red. short sleeve or leeveless with elastic belt. Canvas or leather shoes (split sole is permitted). Soft pink tights. No skirt needed

Grade 4



Leotard - scooped neck baby pink, short sleeves or sleeveless, with or without elastic belt. Canvas or leather shoes. Soft pink tights. No skirt needed.

Grade 1



Leotard - scooped neck fuchsia pink, short sleeve or sleeveless, with elastic belt. Canvas or leather shoes (split sole is permitted). Soft pink tights. No skirt needed

Grade 3



Leotard - scooped neck navy, short sleeve or leeveless with elastic belt. No skirt needed. Canvas or leather shoes (split sole is permitted). Soft pink tights. Pointe shoes (Intermediate Foundation only).

Grade 5 / Intermediate Foundation & Intermediate

RAD BALLET TESTING

COMPETITION **GUIDE**





Rundown

Saturday, 11 May	2024				
RAD Grade	Academy	PRE-REGISTRATION	Testing		
Pre-Primary/Primary	PI, KK, PA, NS	09:00 - 10:00	10:00 - 12:00		
Pre-Primary/Primary	KV, MI, GC	11:00 - 12:00	12:00 - 14:00		
	BREAK TIME				
Pre-Primary/Primary	PV, LP, BX, TC	14:00 - 15:00	15:00 - 17:00		
Pre-Primary/Primary	LW, GB, AS, PK, AB	16:00 - 17:00	17:00 - 19:00		
Grade 3 & 4	All Academies	18:00 - 19:00	19:00 - 20:00		
Grade 5, Intermediate Foundation & Intermediate	All Academies	19:00 - 20:00	20:00 - 22:00		

Sunday, 12 N	1ay 2024				
RAD Grade	Academy	PRE-REGISTRATION	Testing		
Grade 1	PI, KV, KK, PA, PK, AS, TC	09:00 - 10:00	10:00 - 12:00		
Grade 1	BX, PV, GC, GB, LP	11:00 - 12:00	12:00 - 14:00		
	BREAK TIME				
Grade 1	MI, NS, LW, AB	14:00 - 15:00	15:00 - 16:00		
Grade 2	All Academies	15:00 - 16:00	16:00 - 18:00		
	•				

RAD BALLET TESTING

COMPETITION GUIDE





General Procedures

- All students who are registered in RockStar Academy Ballet Program are eligible to register for this testing.
- 2. Students must register based on their level (PP/Primary /Grade 1-5 / Intermediate Foundation). Kindly consult with your child's Ballet Instructor and ensure your child's ballet level before registering.
- 3. There is a different schedule for each level. Kindly check the schedule before
- 4. Registration must be done at our Front Desk. No cash payment is allowed.
- 5. Parents will receive a receipt as a proof of payment which must be kept and presented during Pre-Registration process on the day of the event.
- All registration fees are non-refundable.

Pre-registration


- 1. Student must pre-register at the registration area, minimum one (1) hour before testing.
- 2. D-day registration can be done at the Front Desk RockStar Academy Neo Soho Mall.
- 3. Student must present the proof of payment/registration receipt to the committee on pre-registration and will receive a score card.
- 4. Committee will write the student's name on the score card.
- 5. Student must be ready in the correct costume according to the dress code provided in this booklet.


Testing Rundown

- 1. Student will standby at the designated location at the Testing Area 30 minutes before the testing time, Neo Atrium, Neo Soho Mall.
- 2. Student will be seated in the standby area and be provided with a chest number 30 minutes before Testing.
- 3. Student is required to wait at the designated space and wait to be called by the
- 4. Students will perform the routines based on their grade/syllabus in a group.













Prize & Awards

- 1. After performing the routines in front of the certified RAD Judge, each student will receive a final score.
- 2. Based on the score obtained, each student will receive a pin (Gold/Silver/ Bronze), depending on the final result (check the scoring system).
- 3. Pin Ceremony will be done after each individual student completes his/her testing.
- 4. All students will also receive a Certificate (Certificates will be distributed one month after the event):
 - Certificate of Achievement (1st Certificate of a Level)
 - Certificate of Graduation (2nd Certificate of a Level)
- 5. After receiving two (2) Certificates, students will be eligible to apply for an official RAD Examination (minimum passing score from the total of both exams is 125) and move up level in RockStar Academy Ballet Program.
- 6. RockStar Academy will be able to arrange a private preparation class to prepare for an Official RAD Examination, where there is a minimum number of 4 or 8 students who have achieved minimum passing score from the total of both exams. This private preparation class will teach:
 - Character Dance (required additional outfit and shoes),
 - Repetition of Syllabus 1
 - The flow of the routine and spotting
- 7. All applicants for the Official RAD Examination should apply through our **Ballet Instructors.**
- 8. If the minimum number of participants has been reached, date and venue of the Official RAD Examination will be informed upon confirmation from the official organizer.





Testing Venue

Neo Atrium, Neo Soho Mall Jl. Letjen S. Parman, Jakarta Barat. Phone: +6221 56989999

Location Details



REGISTRATION & PREPARATION AREA Neo Atrium, Neo Soho Mall



WAITING & STANDBY AREA Neo Atrium, Neo Soho Mall



TESTING AREA Neo Atrium, Neo Soho Mall

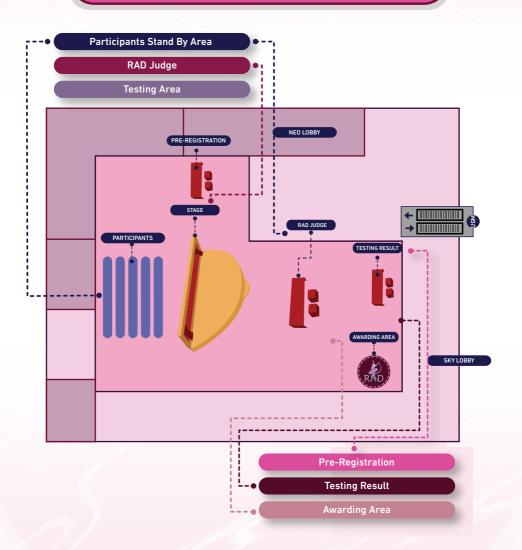


PHOTOBOOTH & PIN PRESENTATION AREA Neo Atrium, Neo Soho Mall





Neo Atrium, Neo Soho Mall



RAD BALLET TESTING

COMPETITION GUIDE





Recommended Warm Up Routines


Split - 1 minute

Demi - Pliés - 10 times

Grand Pliés - 5 times

Releves - 10 times

Check your positions







Emergency Procedures

- - Summon an emergency personnel
 - Arrange for the student's transportation to the nearest hospital

Readmission to Competition Activities

Disclaimer

RAD BALLET TESTING







2024 @ All rights reserved