

9TH DANCE ANNUAL RECITAL



Dance Recital 2024

SATURDAY, 16 NOVEMBER 2024

USMAR ISMAIL THEATER

Registration

- Participants9 July 9 October
- Registration Fee Rp 50.000, at every Academy's Front Desk
- Tickets to the show are now available at **Tiket.com**



GENERAL INFORMATION



THE BEAUTY OF INDONESIA

- Dance
- 2 Shows
- Sessions 1 & 2

SESSION SCHEDULE

- Kemang Village
- Mall of Indonesia
- Gandaria City
- Bintaro Jaya Xchange
- Living World Alam Sutera
- Trans Studio Cibubur
- Grand Metropolitan Bekasi
- AEON Mall BSD City
- Gajah Mada Plaza

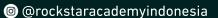
- Kota Kasablanka
- Neo Soho
- Lippo Mall Puri
- PIK Avenue

- Pluit Village
- AEON Mall Sentul City
- 23 Paskal Bandung

DANCE **RECITAL 2024**

BOOK









PARTICIPANT RECRUITMENT PROCESS

Audition for Main Character

Distribution of **Invitations** for Perfomers

Registration for Recital Performers

GENERAL SCHEDULES & VENUES

eneral Rehearsa

Saturday, 19 October 2024 Sports Court, RockStar Academy Kota Kasablanka

- + Session 1 (10:00 14:00)
- Session 2 (15:00 20:00)

Costume Rehearsals

Saturday, 2 November 2024 **Usmar Ismail Theater**

- Session 1 (10:00 13:00)
- Session 2 (14:00 17:00)

Annual Recital 202

Saturday, 16 November 2024 **Usmar Ismail Theater**

- + Session 1 (10:00 12:00)
- Session 2 (14:00 16:00)

DANCE RECITAL 2024



GENERAL REHEARSALS THE BEAUTY OF INDONESIA | SATURDAY, 19 OCTOBER 2024

ARRIVE AT THE KOTA KASABLANKA MALL, 1 (ONE) HOUR **BEFORE GENERAL REHEARSAL STARTS**

REGISTER YOURSELF (GET A CLOTH STICKER & A BAG TAG)

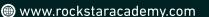
ENTER THE VENUE AND WAIT FOR THE **FUTHER DIRECTIONS**

STANDBY IN LINE AS A TEAM AT THE DESIGNATED AREA (STAY TOGETHER WITH YOUR TEAM AT ALL TIMES)

FOLLOW THE GENERAL REHEARSAL PROCESS (SEE SCHEDULE)

PRE-REGISTRATION

- 1. Students must pre-register at the registration desk, 1 (one) hour before the General Rehearsal starts.
- 2. Registration Desk located at the entrance to at the Warehouse.
- 3. Every student is allowed to bring only 1 (one) bag. Please keep all belongings inside the bag (water bottle, snacks, etc.).
- 4. Parents/Guardians are not allowed to enter the Waiting & Rehearsal Area.
- 5. Students are recommended to stay with their team at all times.
- 6. Students are recommended to bring their own snacks and water, and not sharing food during the rehearsal time.









STANDBY TIME

- 1. Teams are required to wait at the designated space until their scene will be called for practice.
- 2. During the wait time, any participants who need to go to the restrooms must report to the PIC/Committee and Team Leader, and immediately return to the Standby Area afterwards.

GENERAL REHEARSALS TIME

- 1. General Rehearsal is the first chance for students from all RockStar Academy to get together and practice as a big team for the full-length show.
- 2. General Rehearsal will last for approximately 6 hours, including Break Times. Kindly check detailed rundown to check your exact rehearsal time.
- 3. Students are allowed to go home if their scenes are done. Only those who participate in the final scene are required to stay until the last rundown.

OTHER PROCEDURES

- 1. Students are recommended to wear a regular dance outfit for practice.
- 2. Students are recommended to bring an extra outfit (jacket, socks).
- 3. We recommend students NOT to bring any highly valuable items such as branded clothing, mobile phone, gadgets, or jewelry. RockStar Academy's staff are not responsible of lost or stolen items durnug the practice time.
- 4. Students must wear a T-shirt with the color that represent their Academy:
 - Kemang Village Red
 - Mall of Indonesia Yellow
 - Gandaria City Orange
 - Bintaro Jaya Xchange White
 - Living World Alam Sutera Black
 - Trans Studio Cibubur Blue
 - Grand Metropolitan Bekasi Green
 - AEON Mall BSD City Brown
 - Gajah Mada Plaza Pink

- Neo Soho Red
- Kota Kasablanka Yellow
- Lippo Mall Puri White
- PIK Avenue Black
- Pluit Village Blue
- AEON Mall Sentul City Green
- 23 Paskal Bandung Brown













GENERAL REHEARSALS RUNDOWN SESSION 1 | SATURDAY, 19 OCTOBER 2024 (KV/MI/GC/BX/LW/TC/GB/AB/GM)

Tim	e	Description		
09:00 – 10:00		Pre-Registration Session 1		
10:00 – 14:00		Blocking an	d Running	
Scene	Title		Time	Academy & Instructor
1	Opening			Main Characters - Kukuh
5	The Wayang			Main Characters - Kukuh
9	The Rage of the Earth			Main Characters - Kukuh
13	The Culture			Main Characters - Kukuh
15	Bhinneka Tunggal Ika			Main Characters - Kukuh
2	The Land		10:00	TC - Rheina & Budi
3	The Sea		-	GC - Frandy & Kukuh
4	The Air		14:00	MI - Achil & Budi
6	The Flora			GB - Ranzha & Achil
16	Finale			All Dancers
7	The Fauna			LW - Sara / Opan
8	The Mining			MI - Hendro / Candry / Stela
10	The Restoration			BX - Ade
11	The View			AB - Sara / Cesa
12	The People			KV / GM - Sara / Jessy
14	Metropolitan City			LW - Henny



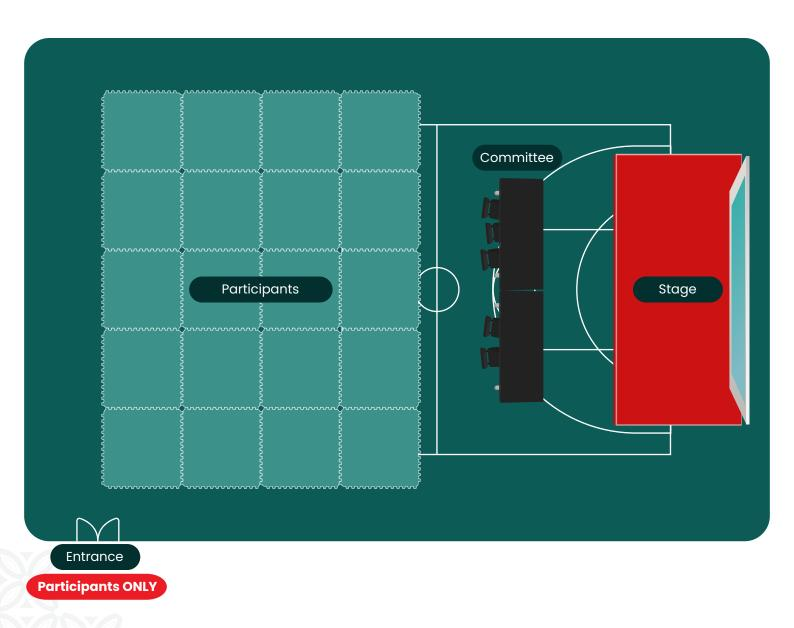
GENERAL REHEARSALS RUNDOWN SESSION 2 | SATURDAY, 19 OCTOBER 2024 (KK/NS/LP/PA/PV/AS/PK)

Tim	е	Description		
14:00 – 15:00		Pre-Registration Session 2		
15:00 – 20:00		Blocking an	d Running	
Scene	Title		Time	Academy & Instructor
1	Opening			Main Characters - Kukuh
5	The Wayang			Main Characters - Kukuh
9	The Rage of the Earth			Main Characters - Kukuh
13	The Culture			Main Characters - Kukuh
15	Bhinneka Tunggal Ika			Main Characters - Kukuh
2	The Land		15:00	PK - Eko
3	The Sea			LP - Ipit
4	The Air		20:00	KK - Pingky / Budi
16	Finale			All Dancers
6	The Flora			LP - Harvi / Kukuh
7	The Fauna			PV - Sen Sen
8	The Mining			KK - Candry
10	The Restoration			PA - Jessy
11	The View			AS - li / Reza
12	The People			PK - Eko
14	Metropolitan (City		NS - Cindy / Candry





VENUE LAYOUT **GENERAL REHEARSALS SPORTS COURT, ROCKSTAR ACADEMY KOTA KASABLANKA** SATURDAY, 19 OCTOBER 2024







COSTUME REHEARSALS THE BEAUTY OF INDONESIA | SATURDAY, 2 NOVEMBER 2024

PREPARE YOUR CHILD WITH WATER, SNACKS, & THEIR COSTUME ORGANIZED IN A DEDICATED BAG. ENSURE YOUR CHILD'S BAG HAS A STICKER OR LUGGAGE TAG

> ARRIVE AT THE VENUE 60 MINUTES **BEFORE COSTUME REHEARSAL STARTS**

ENTER THE BACKSTAGE AREA AND FIND YOUR TEAM INSIDE

STANDBY IN LINE AS A TEAM AT THE DESIGNATED AREA INSIDE THE BACKSTAGE AREA (STAY TOGETHER WITH YOUR TEAM AT ALL TIMES)

FOLLOW THE COSTUME REHEARSALS PROCESS (SEE SCHEDULE)

ARRIVAL & PREPARATION

- 1. Students must pre-register at the registration desk at their Academy. Registration won't be available at the Recital venue.
- 2. Prepare your child with water, snacks, and their costume organized in a dedicated bag.
- 3. Ensure your child's bag has a sticker or luggage tag with the Academy name, your child's name, and RGP in case it gets misplaced. For lost and found items, please check with the Academy Manager.
- 4. Every student is allowed to bring only 1 (one) bag. Please keep all belongings inside the bag (water bottle, snacks, etc.).
- 5. Parents/Guardians are not allowed to enter the Backstage Area.
- 6. Students are recommended to stay in their team at all times. There will be crew to manage each team during Recital time.













STANDBY TIME

- 1. Teams are required to wait at the designated space in the Backstage Area and wait to be called by the committee.
- 2. During the wait time, any participants who need to go to the restrooms must report to the PIC/Committee and Team Leader, and immediately return to the Standby Area afterwards. Restrooms are available in the backstage area.

COSTUME REHEARSALS TIME

- 1. Costume Rehearsal is the first chance for students from all RockStar Academy to get together and practice as one big team in the actual venue.
- 2. Kindly check detailed rundown to know your rehearsal time. Students are allowed to go home if their scenes are done. Instructor of each team will update parents when students are ready to go home.
- 3. Parents are allowed to wait in the Parents Waiting Area at the lobby, but not allowed to enter audience/performance room.

OTHER PROCEDURES

- 1. During the Costume Rehearsal, students must wear their performing costumes (Please check details with your Instructor).
- 2. If your child participates in a few scenes, kindly put each set of costume in a separate plastic bag to simplify the process of costume changing. Stick a name tag on each plastic bag with the Academy, student's name and scene (For example: Neo Soho -Galey Gouw - Palace). Students are recommended to bring an extra outfit. Female students must wear a full inner: biker pants and tank top in nude/skin color to ease the costume changing procedure.
- 3. We recommend students NOT to bring any expensive items such as branded clothing, mobile phone, gadgets, or jewelry. RockStar Academy's staff are not responsible of lost or stolen items durnug the practice time.
- 4. Kindly make sure that every student has had breakfast before registering and entering the backstage area. Students are recommended to bring their own snacks and water. Please remind your child not to sharing food during the rehearsal time.
- 5. Students are recommended to stay with their team at all times.













COSTUME REHEARSALS RUNDOWN SESSION 1 | SATURDAY, 2 NOVEMBER 2024 (KV/MI/GC/BX/LW/TC/GB/AB/GM)

Tim	е	Description			
09:00 – 10:00		Pre-Registration Session 1			
10:00 – 13:00		Blocking and	Blocking and Running		
Scene	Title		Time	Academy & Instructor	
0	Showcase			All Dancers	
1	Opening			Main Characters - Kukuh	
2	The Land			TC - Rheina / Budi	
3	The Sea			GC - Frandy / Kukuh	
4	The Air			MI - Achil / Budi	
5	The Wayang		10:00	Main Characters - Kukuh	
6	The Flora		_	GB - Rhaniza / Achil	
7	The Fauna		13:00	LW - Sara / Opan	
8	The Mining			MI - Hendro / Candry / Stela	
9	The Rage of the Earth			Main Characters - Kukuh	
10	The Restoration			BX - Ade	
11	The View			AB - Sara / Cesa	
12	The People			KV / GM - Sara / Jessy	
13	The Culture			Main Characters - Kukuh	
14	Metropolitan City			LW - Henny	
15	Bhinneka Tunggal Ika			Main Characters - Kukuh	
16	Finale			All Dancers	

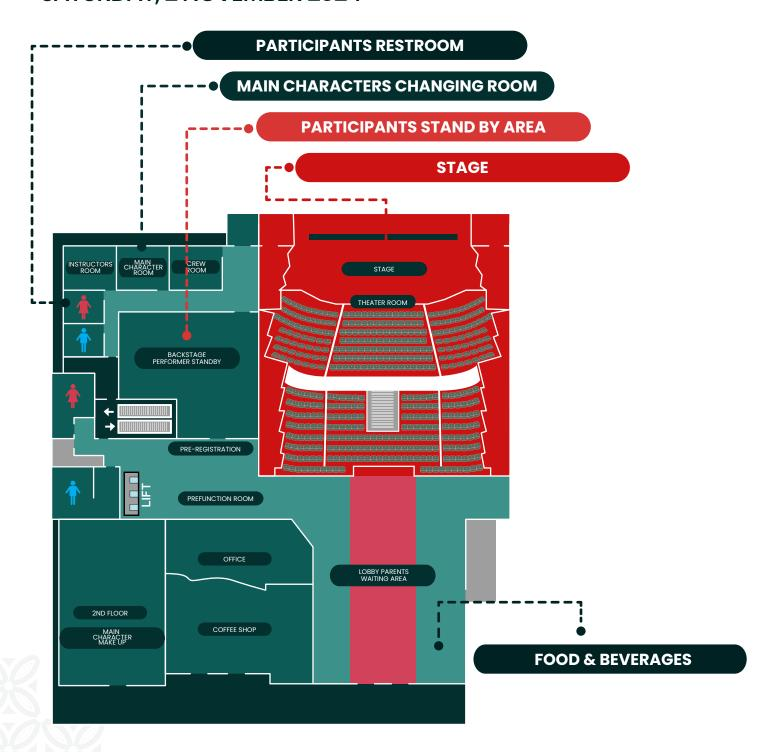


+ COSTUME REHEARSALS RUNDOWN SESSION 2 | SATURDAY, 2 NOVEMBER 2024 (KK/NS/LP/PA/PV/AS/PK)

Tim	е	Description		
13:00 – 14:00		Pre-Registration Session 2		
14:00 – 17:00		Blocking and Running		
Scene	Title		Time	Academy & Instructor
0	Showcase			All Dancers
1	Opening			Main Characters - Kukuh
2	The Land			PK - Eko
3	The Sea			LP - Ipit
4	The Air			KK - Pingky / Budi
5	The Wayang		14:00	Main Characters - Kukuh
6	The Flora		-	LP - Harvi / Kukuh
7	The Fauna		17:00	PV - Sen Sen
8	The Mining			KK - Candry
9	The Rage of the Earth			Main Characters - Kukuh
10	The Restoration			PA - Jessy
11	The View			AS - li / Reza
12	The People			PK - Eko
13	The Culture			Main Characters - Kukuh
14	Metropolitan City			NS - Cindy / Candry
15	Bhinneka Tunggal Ika			Main Characters - Kukuh
16	Finale			All Dancers



+ VENUE LAYOUT COSTUME REHEARSALS USMAR ISMAIL THEATER SATURDAY, 2 NOVEMBER 2024





9TH DANCE ANNUAL RECITAL THE BEAUTY OF INDONESIA | SATURDAY, 16 NOVEMBER 2024

PREPARE YOUR CHILD WITH WATER, SNACKS, & THEIR COSTUME ORGANIZED IN A DEDICATED BAG. ENSURE YOUR CHILD'S BAG HAS A STICKER OR LUGGAGE TAG

> ARRIVE AT THE VENUE 60 MINUTES **BEFORE RECITAL STARTS**

FIND YOUR TEAM INSIDE AND STAY TOGETHER WITH YOUR TEAM AT ALL TIMES

STANDBY IN LINE AS A TEAM AT THE DESIGNATED AREA INSIDE THE BACKSTAGE AREA UNTIL THE CREA WILL CALL YOU TO PREPARE FOR YOUR PERFORMANCE

FOLLOW THE RUNDOWN OF RECITAL

ARRIVAL & PREPARATION

- Students must pre-register at the registration desk at their Academy. Registration won't be available at the Recital venue.
- 2. Prepare your child with water, snacks, and their costume organized in a dedicated bag.
- 3. Ensure your child's bag has a sticker or luggage tag with the Academy name, your child's name, and RGP in case it gets misplaced. For lost and found items, please check with the Academy Manager.
- 4. Every student is allowed to bring only 1 (one) bag. Please keep all belongings inside the bag (water bottle, snacks, etc.).
- 5. Parents/Guardians are not allowed to enter the Backstage Area.
- 6. Students are recommended to stay in their team at all times. There will be crew to manage each team during Recital time.













STANDBY TIME

- 1. Teams are required to wait at the designated space in the Backstage Area and wait to be called by the committee.
- 2. During the wait time, any participants who need to go to the restrooms must report to the PIC/Committee and Team Leader, and immediately return to the Standby Area afterwards.
 - Restrooms are available in the backstage area.

RECITAL TIME

- 1. During Recital, students are expected to be familiar with the venue and flow as they would have gone through Dress Rehearsal at the same place.
- 2. Recital will last for approximately 90-120 minutes. Rundown will be very strict and tight as we have three (3) shows running on one day.
- 3. Parents are not allowed to enter the backstage area. Parents will pick up their child/children at the stage after the show ends.
- 4. Neither parents nor students are not allowed to go back to the backstage after the show to avoid clashing with another performers preparing for the next show.
- 5. All students are required to stand by until the end of the show.

TICKET BOX

- 1. Tickets are available for sale on Tiket.com.
- 2. Kindly check and ensure your child/children's show time before purchase to make sure purchase of the correct tickets.
- 3. Ticket Box for ticket redemption process is located at the lobby.
- 4. Parents are recommended to exchange their tickets as early as possible as there might be queue.









OTHER PROCEDURES

- Kindly put each set of costume in a separate plastic bag to simplify the process of costume changing. Students are recommended to bring an extra outfit. Female students must wear a full inner: biker pants and tank top in nude/skin color to ease the costume changing procedure.
- 2. Students must arrive in their first costume with full make up. Parents are suggested to prepare their child/children at home because of the limited space available for preparation at the venue.
- 3. Make Up Artists are available at the back stage for Main Characters only.
- 4. Kindly put all belongings into one (1) big cabin size suitcase and put a name tag & home gym (For example: Neo Soho - Galey Gouw) on the suitcase.
- 5. We recommend students NOT to bring any expensive items such as branded clothing, mobile phone, gadgets, or jewelry.
- 6. Committee will manage all suitcases after the show and have them ready for pick up/claim at the lobby after the show. Students/parents are not allowed to enter the backstage again after the show because the area is prepared for performers of the next show.
- 7. Kindly make sure that every student has had breakfast before registering and entering the backstage area. Students are recommended to bring their own snacks and water.
 - Please remind your child not to sharing food during the rehearsal time.

CERTIFICATES & RECITAL VIDEO

- 1. Every performer will receive a Recital Certificate of Participation, 1 (one) month after the event.
- 2. Recital 2024 Full-length Videos are FREE for ALL ticket holders and will be sent to your personal email 1 (one) month after the Show. For those interested, the video will also be available for purchase starting 1 (one) month after the event. Further information in regards to Video Order and Price will be informed via email.









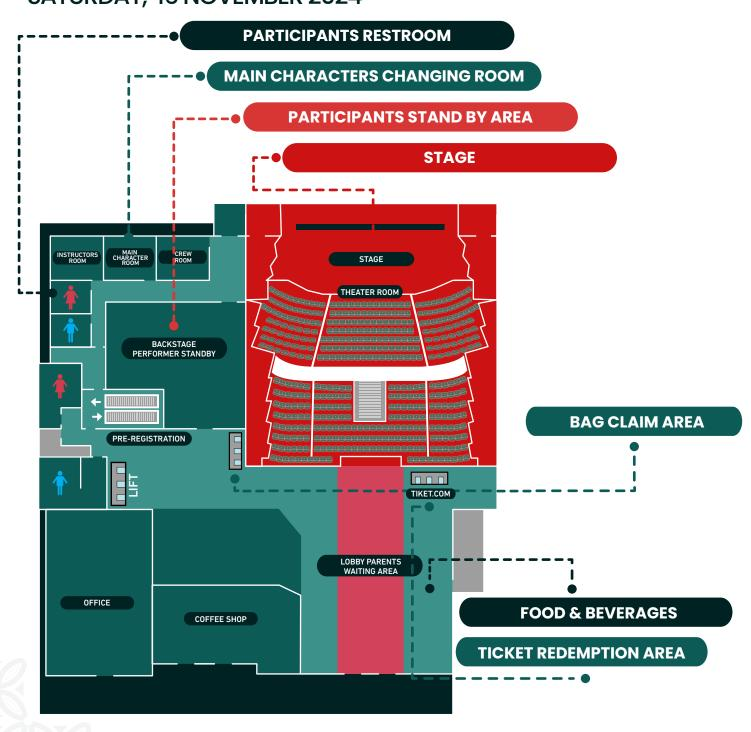


GENERAL RECITAL RUNDOWN

Time	Scene	Home Academy
08:00 - 10:00	Registration & Preparation	The Beauty of Indonesia (Session 1)
10:00 - 12:00	Show 1 - The Beauty of Indonesia	KV, MI, GC, BX, LW, TC, GB, AB, GM
12:00 - 14:00	Registration & Preparation	The Beauty of Indonesia (Session 2)
14:00 - 16:00	Show 2 - The Beauty of Indonesia	NS, KK, LP, PA, PV, AS, PK



VENUE LAYOUT **9TH DANCE ANNUAL RECITAL USMAR ISMAIL THEATER** SATURDAY, 16 NOVEMBER 2024







EMERGENCY PROCEDURES

The following procedures shall be implemented whenever a student is injured in the course of performance conducted at Recital.

- 1. The instructor shall immediately notify the health personnel present at the activity and the health personnel shall assume responsibility for the emergency treatment of the student.
- 2. If no health personnel are present, or if none can be immediately summoned to the student's aid, the instructor shall administer such first aid as may be necessary. If the student's injury requires more than routine first aid, the instructor shall:
- 3. A. Summon an emergency personnel.B. Arrange for the student's transportation to the nearest hospital.
- 4. The instructor or his/her designee shall promptly notify the Event Manager, the Program Coordinator, and the student's parent(s) or legal guardian(s) of the student's injury and the condition and location of the student.
- 5. An injured or disabled student who has been transported away from the premises must be accompanied by the instructor, a member of the Event Organizer, and the parents/guardians.

READMISSION TO COMPETITION ACTIVITIES

A student injured in the course of a performance activity will be permitted to participate in the Recital only on the written permission of the medical inspector or designated team doctor, designated health personnel who must first examine the student to determine his/her fitness to participate in performances. Written notice of that determination, signed by the medical inspector or designated team doctor as appropriate, shall be given to the student's parent(s) or legal guardian(s).







2024 @ All rights reserved